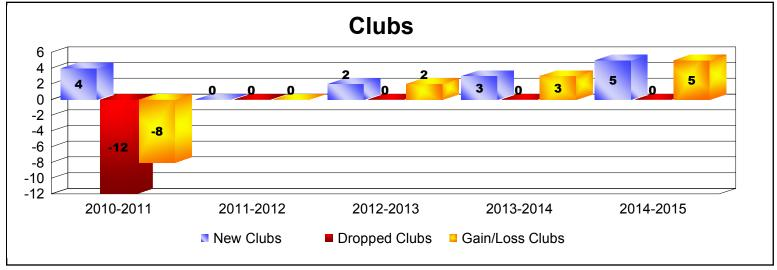
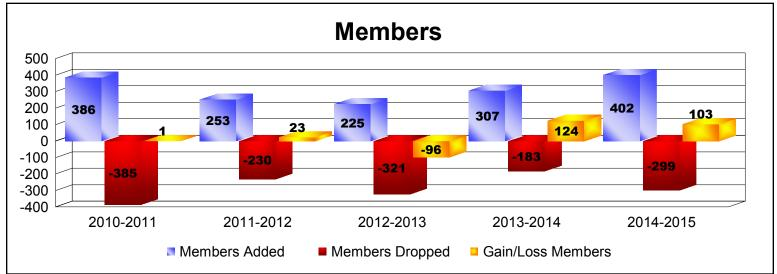
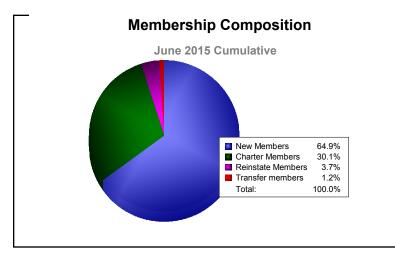
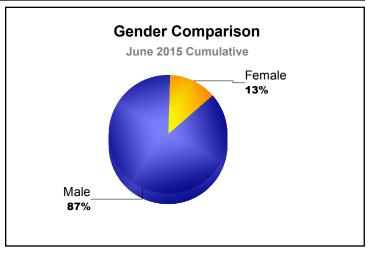
District 315B4 As of June 2015 Cumulative

Year	New Clubs	Dropped Clubs	Gain/ Loss Clubs	New Members	Charter Members	Reinstate Members	Transfer Members	Total Member Added	Total Members Dropped	Gain/ Loss Members
2010-2011	4	-12	-8	281	91	6	8	386	-385	1
2011-2012	0	0	0	233	0	18	2	253	-230	23
2012-2013	2	0	2	120	49	51	5	225	-321	-96
2013-2014	3	0	3	227	72	7	1	307	-183	124
2014-2015	5	0	5	261	121	15	5	402	-299	103
Average	3	-2	0	224	67	19	4	315	-284	31









MBR0065 Page 1 of 1 7/23/2015 9:09:37AM